

# **KOHLER**®

#### **Features**

- Comfort Depth® design offers a convenient 19" step-over height while retaining the same depth as a standard 21" bath.
- Generous length provides a spacious bathing area.
- Integral lumbar support.
- Slotted overflow allows for deep soaking.
- Integral apron.
- Integral flange helps prevent water from seeping behind wall and simplifies alcove installation.
- Textured bottom surface.
- Coordinates with other products in the Archer collection.

#### Material

Acrylic.

#### Installation

- Left drain.
- Alcove.

### **Required Products/Accessories**

K-7271 Brass Slotted Overflow Bath Drain

or

K-7272 PVC Slotted Overflow Bath Drain

#### **Recommended Products/Accessories**

K-9529 Removable Bath Seat K-23726 Drain treatment K-23732 Tub & shower cleaner



## **ADA**

#### Codes/Standards

CSA B45.5/IAPMO Z124 ASTM E162 ASTM E662 ADA ICC/ANSI A117.1

# KOHLER® Plastic Baths and Receptors Lifetime Limited Warranty

See website for detailed warranty information.

#### **Available Colors/Finishes**

Color tiles intended for reference only.

Color	Code	Description
	0	White
	96	Biscuit
	NY	Dune
	95	Ice™ Grey
	G9	Sandbar
	K4	Cashmere
	58	Thunder™ Grey
	7	Black Black™



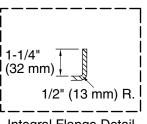


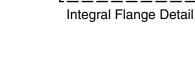
18" (457 mm)

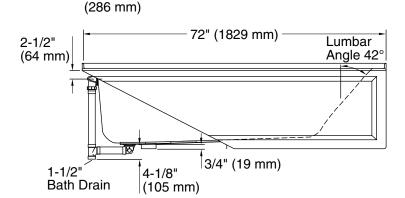
1-1/4" (32 mm)

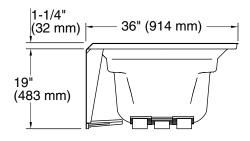
# Archer® 72" x 36" alcove bath K-1125-LA

No change in measurements if connected with drain illustrated. (K-7272)









#### **Technical Information**

All product dimensions are nominal.

Installation: Three-wall alcove

11-1/4"

Drain location: Left

Basin area, bottom: 51-3/8" x 21" (1305 mm x 533 mm)
Basin area, top: 64-1/2" x 30-1/2" (1638 mm x 775 mm)

Weight: 80 lbs (36.3 kg)

Minimum floor load: 40 lbs/ft<sup>2</sup> (195.3 kg/m<sup>2</sup>)

Water depth: 15" (381 mm)
Water capacity: 72 gal (272.5 L)
Minimum flat for 1-9/16" (40 mm)

door:

#### **Notes**

Measure your actual product for rough-in details.

Install this product according to the installation instructions.

The hot water supply should be 70% of the capacity of the bath or greater. Installations will

ADA compliant when installed to the specific

requirements of these regulations.

